



#### 4111-GG-MR

20 LIGHTS TYPE E14 MAX 42W

5 shades composition

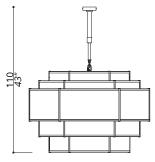
#### FINISH

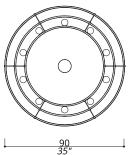
Main structure and connection box in F\_16 (polished light gold finish)

### SHADE FABRIC

Shades in TS\_31 (cream satin) and metal mesh in F\_21 (copper finish). White cotton light diffuser disc.







### **NOTES**





#### 4111-GG-22

#### 20 LIGHTS TYPE E14

MAX 42W

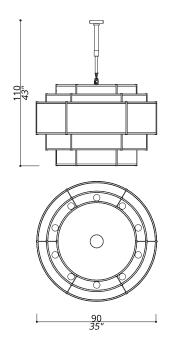
Main structure and connection box in F\_16 (polished light gold finish)

#### FINISH

Main structure and connection box in F\_16 (polished light gold finish)

#### SHADE FABRIC

Shades in TS\_28 (ivory satin) and in TS\_22 (ivory trevira wave). White cotton light diffuser disc.



### NOTES





#### 4112-GG-MR

10 LIGHTS TYPE E14 MAX 42W

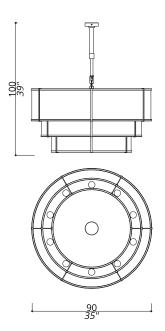
3 shades composition

#### **FINISH**

Main structure and connection box in F\_16 (polished light gold finish)

#### SHADE FABRIC

Shades in TS\_31 (cream satin) and metal mesh in F\_21 (copper finish). White cotton light diffuser disc.



### NOTES





#### 4112-GG-22

10 LIGHTS TYPE E14 MAX 42W

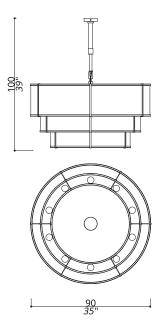
3 shades composition

#### FINISH

Main structure and connection box in F\_16 (polished light gold finish)

### SHADE FABRIC

Shades in TS\_28 (ivory satin) and in TS\_22 (ivory trevira wave). White cotton light diffuser disc.



### NOTES





#### 4112-BB-24

10 LIGHTS TYPE E14 MAX 42W

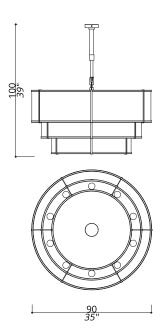
3 shades composition

#### FINISH

Main structure and connection box in F\_10 (natural brass)

### SHADE FABRIC

Shades in TS\_11 (ivory shantung) and TS\_24 (gold trevira wave). White cotton light diffuser disc.



### NOTES





#### 4112-BB-02 PLISSE'

10 LIGHTS TYPE E14 MAX 42W

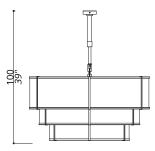
3 shades composition

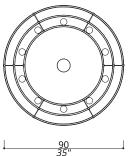
#### FINISH

Main structure and connection box in F\_10 (natural brass)

### SHADE FABRIC

Shades in TS\_07 (pink chinette) and TS\_02 plissè (beige crepon). White cotton light diffuser disc.





### NOTES